Si Time ^{**}	Title:	Performance Report SiT9120, 155.52MHz		
	Туре:	Performance report	Rev:	1.0
	Orig:		Date:	May 07, 2012

This report contains sample performance data for SiT9120 - 155.52MHz with LVDS output.

Conditions:

- Frequency 155.52 MHz
- Vdd 2.5V, 3.3V
- Room temperature
- Termination:
 - \circ 100 Ω between both outputs; AC coupled.

Equipment:

_Equipment	Measurement / Purpose
Agilent DSA90604A (6GHz, 20Gsps)	Period jitter, Differential voltage swing, Rise/fall time
Agilent 5052B Signal Source Analyzer	Phase noise, integrated phase jitter
Agilent 34980A	Power supply current
Agilent E3631A	Power supply

Test setup:

The test setup for measuring period jitter and waveform parameters is shown in Figure 1. In this setup both DUT outputs are AC coupled and connected to oscilloscope inputs by 50-ohm coax cables.

Differential measurement with oscilloscope:

For jitter measurements, both DUT outputs are connected to scope channels. Signals from inputs are subtracted inside the oscilloscope. All measurements are applied to the differential waveform.

Phase noise.

For phase noise measurements, differential signal is converted to single-ended using impedance matching transformer.

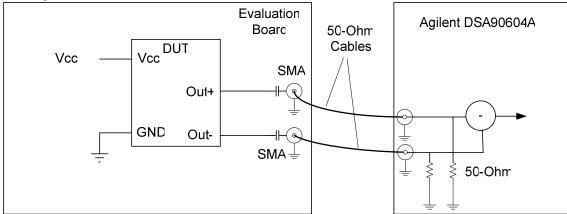


Figure 1.Test setup #1 for measuring period jitter, waveform parameters (rise/fall times, differential swing) and IDD.

The information contained in this document is confidential and proprietary to SiTime Corporation. Unauthorized reproduction or distribution is prohibited.

Si Time [®]	Title:	Performance Report SiT9120, 155.52MHz		
	Туре:	Performance report	Rev:	1.0
	Orig:		Date:	May 07, 2012

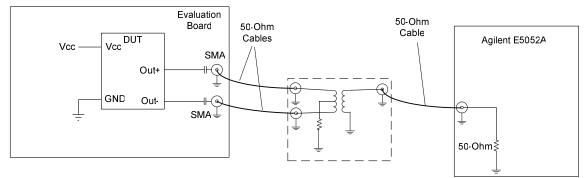


Figure 2. Test setup #2 for measuring phase noise.

Data:

- Random Phase jitter
- Period jitter
- Idd

Unite	Voltage		
Onits	2.5V	3.3V	
ps, rms	0.61	0.68	
ps, rms	1.16	1.31	
mA	44.3	44.3	
	ps, rms	Units 2.5V ps, rms 0.61 ps, rms 1.16	

Table 1. Performance data

Si Time ^{**}	Title:	Performance Report SiT9120, 155.52MHz		
	Туре:	Performance report	Rev:	1.0
	Orig:		Date:	May 07, 2012

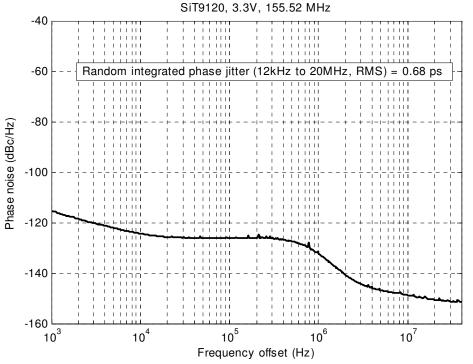


Figure 3. Phase noise plot 3.3V

The information contained in this document is confidential and proprietary to SiTime Corporation. Unauthorized reproduction or distribution is prohibited.

Page 3 of 6

Si Time ^{**}	Title:	Performance Report SiT9120, 155.52MHz		
	Туре:	Performance report	Rev:	1.0
	Orig:		Date:	May 07, 2012

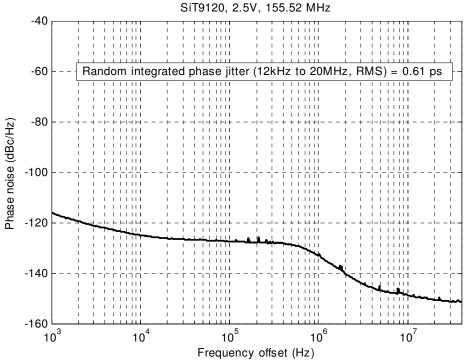


Figure 4. Phase noise plot 2.5V

Page 4 of 6

Si Time [®]	Title:	Performance Report SiT9120, 155.52MHz		
	Туре:	Performance report	Rev:	1.0
	Orig:		Date:	May 07, 2012

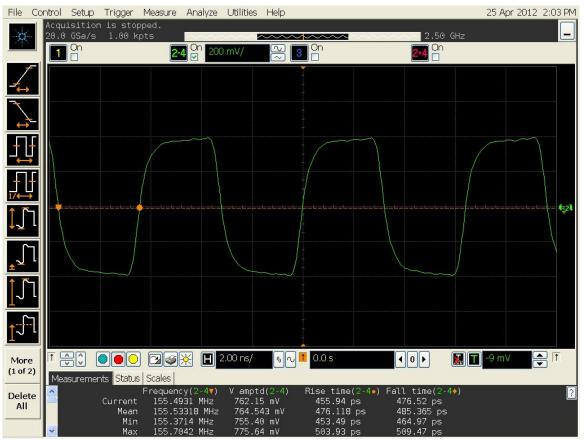


Figure 5. Waveform 3.3V

Si Time [®]	Title:	Performance Report SiT9120, 155.52MHz		
	Туре:	Performance report	Rev:	1.0
	Orig:		Date:	May 07, 2012

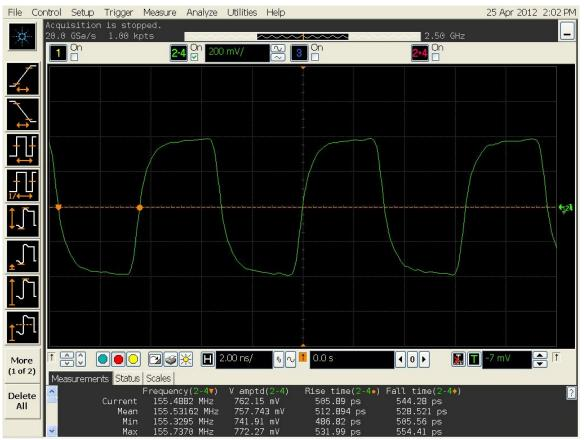


Figure 6. Waveform 2.5V