		Performance report for SiT9386, 61.44 MHz, HCSL		
SiTime	Type:	Performance report	Rev:	1.0
	Orig:		Date:	April 16, 2018

Performance report for SiT9386 - 61.44 MHz, HCSL

Conditions:

- Frequency 61.44 MHz
- VDD: 2.5 V, 3.3 V
- Room temperature
- Termination:
 - $\circ~$ 30 Ω series and 50 Ω to GND.

Equipment:

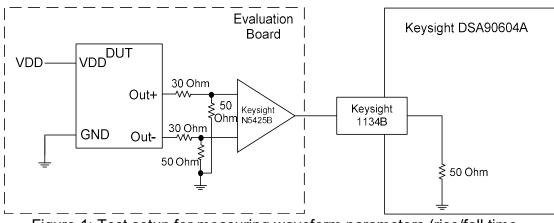
Model	Measurement / Purpose
Keysight DSA90604A (6 GHz,	Period jitter, differential voltage swing, rise/fall
20 Gsps)	time, duty cycle
Keysight 5052B Signal Source	Phase noise, integrated phase jitter
Analyzer	
Keysight 34980A	Power supply current
Keysight E3631A	Power supply
Keysight 53230A	Frequency

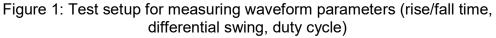
Test setup:

For waveform parameters measurement (rise/fall time, differential swing, duty cycle), both DUT outputs are terminated with 30 Ω series and 50 Ω to GND. Output signals are measured using Keysight 1134B active probe with Keysight N5425B probe head. All measurements are applied to the differential waveform. Figure 1 shows test setup diagram for waveform parameters measurement.

5451 Patrick Henry Drive, Santa Clara, Cali	fornia 95054 • 408.328.4400 • sitime.com
---	--

Si Time [®]		Performance report for SiT9386, 61.44 MHz, HCSL		
	Type:	Performance report	Rev:	1.0
	Orig:		Date:	April 16, 2018





For period jitter measurement output is terminated with 30 Ω series and 50 Ω to GND at the input of hi-speed comparator (ADCMP581). AC coupled comparator's output is connected to oscilloscope channel. Figure 2 shows test setup diagram for period jitter measurement.

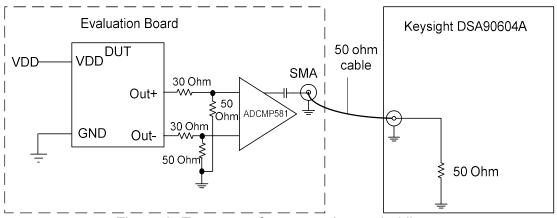


Figure 2: Test setup for measuring period jitter

For phase noise measurements, differential signal is converted to single-ended using impedance matching transformer. Transformer's output is connected to measurement instrument. Output is also terminated with 30 Ω series at the source side. Figure 3 shows test setup diagram for phase noise measurement.

5451 Patrick Henry Drive, Santa Clara, California 95054 • 408.328.4400 • sitime.com

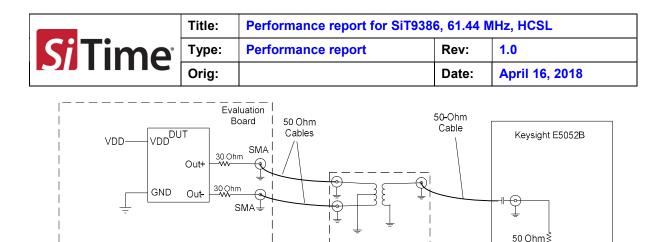


Figure 3: Test setup for measuring phase noise.

For IDD measurement device output is floating. For frequency measurement differential-to-single-ended converter is used.

Data:

- Phase noise
- Integrated phase jitter
- RMS period jitter
- Peak-to-peak period jitter
- Rise/fall time
- Duty cycle
- Differential output swing
- IDD
- Frequency stability over temperature

Parameter		Voltage		
Falanielei	Units	2.5 V	3.3 V	
Integrated Phase jitter (1.875 MHz - 20 MHz)	fs, rms	126	126	
Integrated Phase jitter (12 kHz - 20 MHz)	fs, rms	223	222	
Period jitter	ps, rms	1.02	1.03	
Period jitter (10,000 cycles)		7.91	8.02	
Duty cycle		50.0	50.0	
Rise time (20% - 80%)		365	363	
Fall time (80% - 20%)	ps	369	368	
Differential voltage swing	V	1.33	1.41	
Current consumption (no load, output enabled)	mA	75.1	75.8	
Current consumption (no load, output disabled)	mA	51.2	51.7	

Table 1: Summary performance data

5451 Patrick Henry Drive, Santa Clara, California 95054	• 408.328.4400 • sitime.com
---	-----------------------------

Si Time [®]		Performance report for SiT9386, 61.44 MHz, HCSL		
	Type:	Performance report	Rev:	1.0
	Orig:		Date:	April 16, 2018

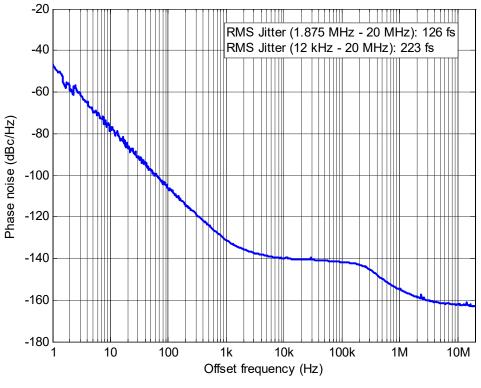


Figure 4: Phase noise, 2.5 V

5451 Patrick Henry Drive, Santa Clara, California 95054 •	• 408.328.4400 • sitime.com
---	-----------------------------

Si Time [®]		Performance report for SiT9386, 61.44 MHz, HCSL		
	Type:	Performance report	Rev:	1.0
	Orig:		Date:	April 16, 2018

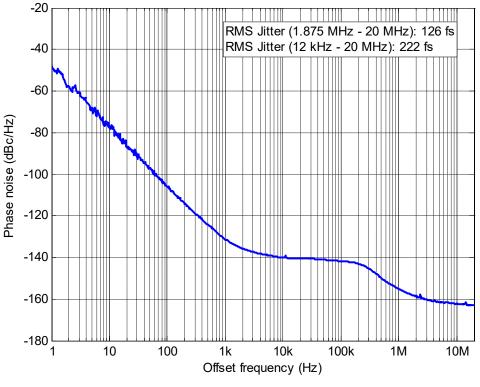


Figure 5: Phase noise, 3.3 V

5451 Patrick Henry Drive, Santa Clara, California 95054 • 408.328.4400 • sitime.com

Si Time [®]		Performance report for SiT9386, 61.44 MHz, HCSL		
	Type:	Performance report	Rev:	1.0
	Orig:		Date:	April 16, 2018



Figure 6: Output waveform, 2.5 V

5451 Patrick Henry Drive, Santa Clara, California 95054 •	408.328.4400 • sitime.com
---	---------------------------

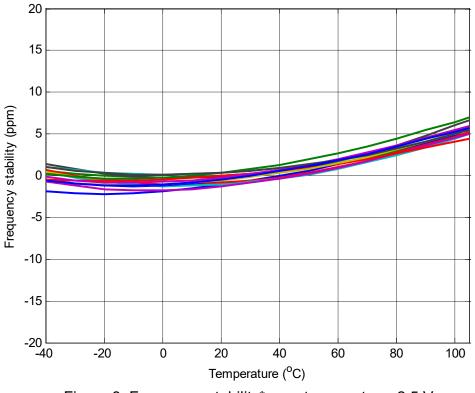
Si Time Title: Type: Orig:		Performance report for SiT9386, 61.44 MHz, HCSL		
	Type:	Performance report	Rev:	1.0
	Orig:		Date:	April 16, 2018

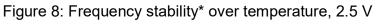


Figure 7: Output waveform, 3.3 V

5451 Patrick Henry Drive, Santa Clara, Califorr	nia 95054 • 408.328.4400 • sitime.com
---	---------------------------------------

Title:		Performance report for SiT9386, 61.44 MHz, HCSL		
Si Time	Type:	Performance report	Rev:	1.0
	Orig:		Date:	April 16, 2018





*SiT9386 frequency stability is independent of output frequency.

5451 Patrick Henry Drive, Santa Clara, California 95054	• 408.328.4400 • sitime.com
---	-----------------------------

Title:		Performance report for SiT9386, 61.44 MHz, HCSL		
Si Time	Type:	Performance report	Rev:	1.0
	Orig:		Date:	April 16, 2018

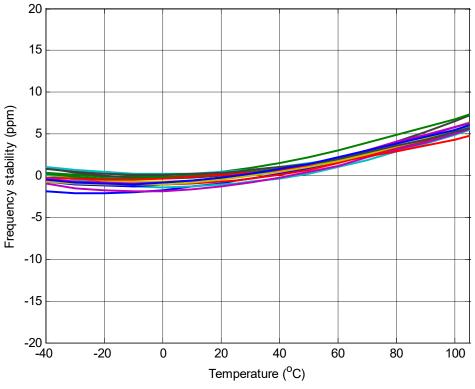


Figure 9: Frequency stability over temperature, 3.3 V

5451 Patrick Henry Drive, Santa Clara, California 95054	• 408.328.4400 • sitime.com
---	-----------------------------