		Performance report for SiT9386, 200 MHz, LVPECL		
SiTime	Type:	Performance report     Rev:     1.0       Date:     April 16, 20		1.0
	Orig:		Date:	April 16, 2018

# Performance report for SiT9386 - 200 MHz, LVPECL

## **Conditions:**

- Frequency 200 MHz
- VDD: 2.5 V, 3.3 V
- Room temperature
- Termination:
  - $\circ$  50  $\Omega$  to VDD 2 V.

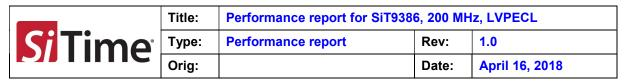
# Equipment:

Model	Measurement / Purpose
Keysight DSA90604A (6 GHz,	Period jitter, differential voltage swing, rise/fall
20 Gsps)	time, duty cycle
Keysight 5052B Signal Source	Phase noise, integrated phase jitter
Analyzer	
Keysight 34980A	Power supply current
Keysight E3631A	Power supply
Keysight 53230A	Frequency

#### Test setup:

For waveform parameters measurement (rise/fall time, differential swing, duty cycle), both DUT outputs are terminated with 50  $\Omega$  to VDD - 2 V. Output signals are measured using Keysight 1134B active probe with Keysight N5425B probe head. All measurements are applied to the differential waveform. Figure 1 shows test setup diagram for waveform parameters measurement.

5451 Patrick Henry Drive	, Santa Clara,	California 95054	• 408.328.4400	<ul> <li>sitime.com</li> </ul>
--------------------------	----------------	------------------	----------------	--------------------------------



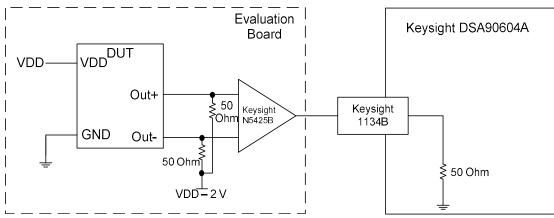


Figure 1: Test setup for measuring waveform parameters (rise/fall time, differential swing, duty cycle)

For period jitter measurement output is terminated with 50  $\Omega$  to VDD – 2 V at the input of hi-speed comparator (ADCMP581). AC coupled comparator's output is connected to oscilloscope channel. Figure 2 shows test setup diagram for period jitter measurement.

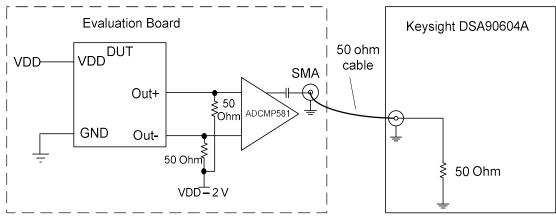


Figure 2: Test setup for measuring period jitter

For phase noise measurements, differential signal is converted to single-ended using impedance matching transformer. Transformer's output is connected to measurement instrument. Output is also terminated with 30  $\Omega$  series at the source side. Figure 3 shows test setup diagram for phase noise measurement.

5451 Patrick Henry Drive, Santa Clara, California 95054 • 408.328.4400 • sitime.com
---

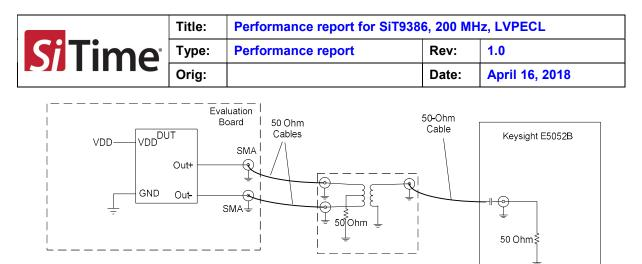


Figure 3: Test setup for measuring phase noise.

For IDD measurement device output is floating. For frequency measurement differential-to-single-ended converter is used.

#### Data:

- Phase noise
- Integrated phase jitter
- RMS period jitter
- Peak-to-peak period jitter
- Rise/fall time
- Duty cycle
- Differential output swing
- IDD
- Frequency stability over temperature

Parameter		Voltage	
Falanielei	Units	2.5 V	3.3 V
Integrated Phase jitter (1.875 MHz - 20 MHz)	fs, rms	92	93
Integrated Phase jitter (12 kHz - 20 MHz)	fs, rms	215	216
Period jitter	ps, rms	1.02	1.05
Period jitter (10,000 cycles)		7.98	8.11
Duty cycle		50.1	50.1
Rise time (20% - 80%)	ps	260	249
Fall time (80% - 20%)	ps	257	248
Differential voltage swing	V	1.62	1.61
Current consumption (no load, output enabled)	mA	74.6	74.8
Current consumption (no load, output disabled)	mA	48.6	48.6

### Table 1: Summary performance data

5451 Patrick Henry Drive	, Santa Clara, C	alifornia 95054	• 408.328.4400	<ul> <li>sitime.com</li> </ul>
--------------------------	------------------	-----------------	----------------	--------------------------------

		Performance report for SiT9386, 200 MHz, LVPECL		
<b>S</b> <sup>1</sup> Time	Туре:	Performance reportRev:1.0		1.0
	Orig:		Date:	April 16, 2018

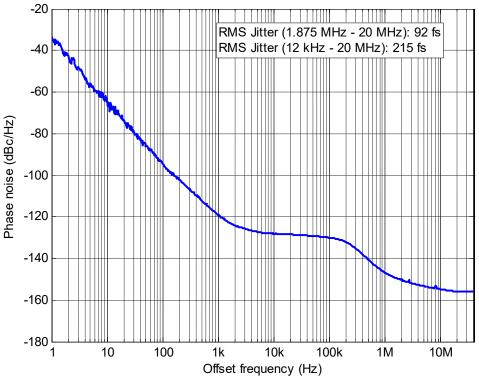


Figure 4: Phase noise, 2.5 V

5451 Patrick Henry Drive, Santa Clara, California 95054 •	• 408.328.4400 • sitime.com
---	-----------------------------

		Performance report for SiT9386, 200 MHz, LVPECL		
<b>S</b> <sup>1</sup> Time	Туре:	Performance reportRev:1.0		1.0
	Orig:		Date:	April 16, 2018

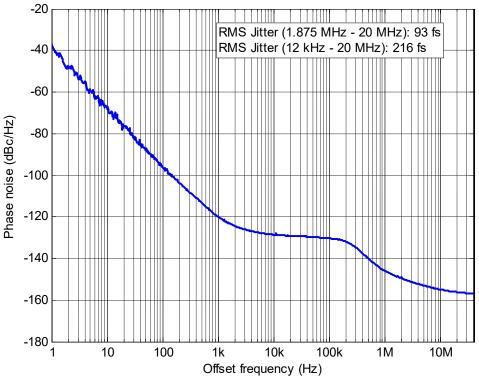


Figure 5: Phase noise, 3.3 V

5451 Patrick Henry Drive, Santa Clara, California 95054	• 408.328.4400 • sitime.com
---	-----------------------------

		Performance report for SiT9386, 200 MHz, LVPECL		
	Туре:	Performance report	Rev:	1.0
	Orig:		Date:	April 16, 2018



Figure 6: Output waveform, 2.5 V

5451 Patrick Henry Drive, Santa Clara, California 95054 • 408.328.4400 • sitime.	om
--	----

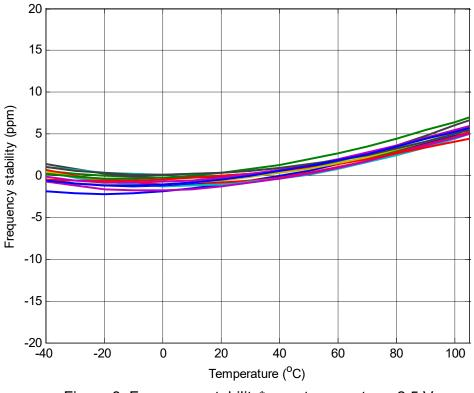
<b>Si</b> Time <sup>®</sup>		Performance report for SiT9386, 200 MHz, LVPECL		
	Type:	Performance report	Rev:	1.0
	Orig:		Date:	April 16, 2018

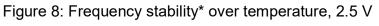


Figure 7: Output waveform, 3.3 V

5451 Patrick Henry Drive, Santa Clara,	California 95054 ·	408.328.4400	<ul> <li>sitime.com</li> </ul>	
--	--------------------	--------------	--------------------------------	--

Si Time     Title:       Type:     Orig:		Performance report for SiT9386, 200 MHz, LVPECL		
	Type:	Performance report	Rev:	1.0
	Orig:		Date:	April 16, 2018





\*SiT9386 frequency stability is independent of output frequency.

5451 Patrick Henry Drive, Santa Clara, California 95054	• 408.328.4400 • sitime.com
---	-----------------------------

Si Time     Title:       Type:     Orig:		Performance report for SiT9386, 200 MHz, LVPECL		
	Type:	Performance report	Rev:	1.0
	Orig:		Date:	April 16, 2018

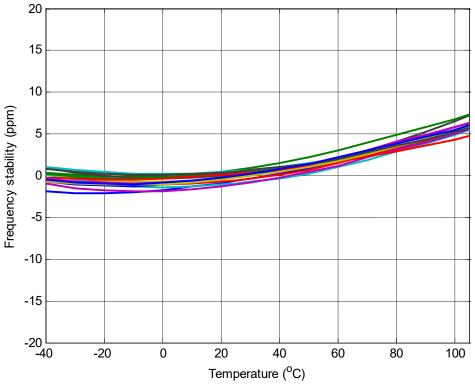


Figure 9: Frequency stability over temperature, 3.3 V

5451 Patrick Henry Drive, Santa Clara, California 95054	• 408.328.4400 • sitime.com
---	-----------------------------