

Title:	Performance Report SiT2001B, 31.25MHz			
Type:	Performance report	Rev:	1.0	
Orig:		Date:	Mar 31, 2014	

## This report contains sample performance data for SiT2001B-31.25MHz.

## **Conditions:**

- Frequency 31.25 MHz
- Vdd 1.8V, 2.5V, 2.8V, 3.0V, 3.3V
- Temperature 25 °C
- Termination:
  - No load for IDD
  - $\circ$  50 $\Omega$  to GND for phase noise
  - o 15pF for other tests

## **Equipment:**

- Agilent DSA90604 oscilloscope (6GHz, 20Gsps)
  - o Period jitter, waveform, rise/fall time, duty cycle, amplitude
- Agilent E5052B Signal Source Analyzer
  - o Phase noise, integrated phase jitter
- Power supply current
  - o Agilent 34401A DMM

## Data:

- Random Phase jitter, Period Jitter, Duty cycle, Rise/Fall time, Amplitude, Idd
- Output waveforms
- Frequency stability versus temperature

Table 1. Performance data

Parameter	Units	Voltage				
i didilietei	Offics	1.8 V	2.5 V	2.8 V	3.0 V	3.3 V
Random Phase jitter (900kHz - 5MHz)	ps, rms	0.48	0.49	0.49	0.49	0.49
Random Phase jitter (12kHz - 5MHz)	ps, rms	1.24	1.22	1.21	1.22	1.22
Random Phase jitter (900kHz - 20MHz)*	ps, rms	0.80	0.80	0.78	0.79	0.80
Random Phase jitter (12kHz - 20MHz)*	ps, rms	1.39	1.37	1.36	1.37	1.37
Period jitter	ps, rms	1.80	1.70	1.66	1.64	1.63
Period jitter (10,000 cycles)	ps, pk-pk	13.5	12.4	11.8	11.8	11.6
Duty cycle	%	49.9	49.8	50.1	50.3	50.5
Rise time (20% - 80%)	ns	1.25	1.02	0.93	0.99	0.93
Fall time (80% - 20%)	ns	1.25	0.97	0.89	0.95	0.91
Amplitude	V	1.77	2.46	2.75	2.98	3.29
Current consumption (no load, output enabled)	mA	3.74	3.90	3.97	4.01	4.09
Current consumption (no load, output disabled)	mA	3.46	3.53	3.58	3.62	3.70

<sup>\*</sup>Calculated by extending the noise floor of the phase noise from 5 MHz to 20 MHz

Page 1 of 11



Title:	Performance Report SiT2001B, 31.25MHz			
Type:	Performance report	Rev:	1.0	
Orig:		Date:	Mar 31, 2014	

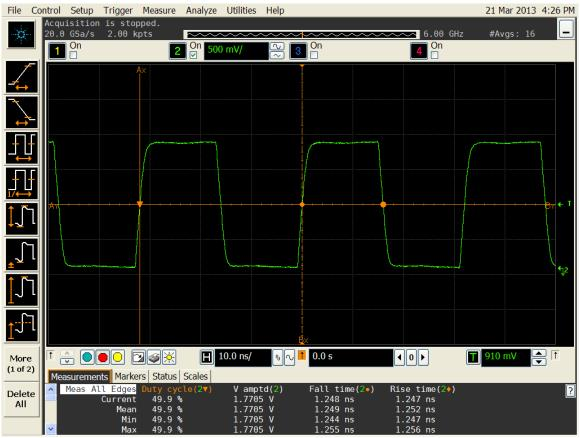


Figure 1. Duty cycle, Rise/Fall time and Amplitude 1.8V



Title:	Performance Report SiT2001B, 31.25MHz			
Type:	Performance report	Rev:	1.0	
Orig:		Date:	Mar 31, 2014	

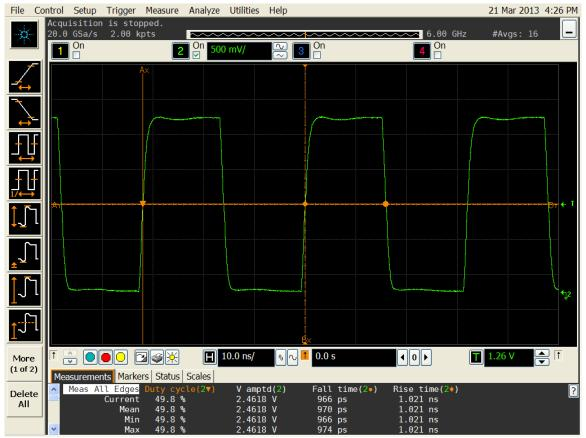


Figure 2. Duty cycle, Rise/Fall time and Amplitude 2.5V



Title:	Performance Report SiT2001B, 31.25MHz			
Type:	Performance report	Rev:	1.0	
Orig:		Date:	Mar 31, 2014	



Figure 3. Duty cycle, Rise/Fall time and Amplitude 2.8V



Title:	Performance Report SiT2001B, 31.25MHz			
Type:	Performance report	Rev:	1.0	
Orig:		Date:	Mar 31, 2014	



Figure 4. Duty cycle, Rise/Fall time and Amplitude 3.0V



Title:	Performance Report SiT2001B, 31.25MHz			
Type:	Performance report	Rev:	1.0	
Orig:		Date:	Mar 31, 2014	



Figure 5. Duty cycle, Rise/Fall time and Amplitude 3.3V



Title:	Performance Report SiT2001B, 31.25MHz			
Type:	Performance report	Rev:	1.0	
Orig:		Date:	Mar 31, 2014	

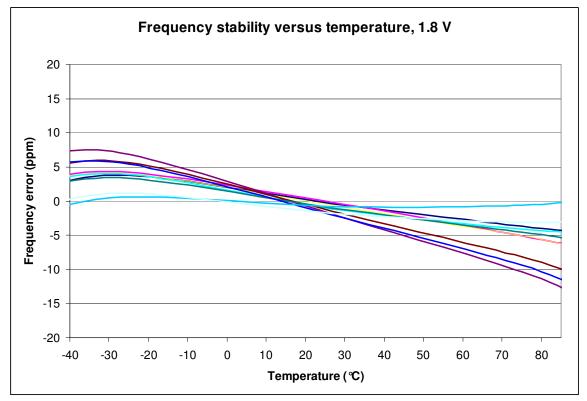


Figure 6. Frequency stability\* versus temperature, 1.8 V

<sup>\*</sup>Please note that frequency stability in SiTime devices is not depended on output frequency.



Title:	Performance Report SiT2001B, 31.25MHz			
Type:	Performance report	Rev:	1.0	
Orig:		Date:	Mar 31, 2014	

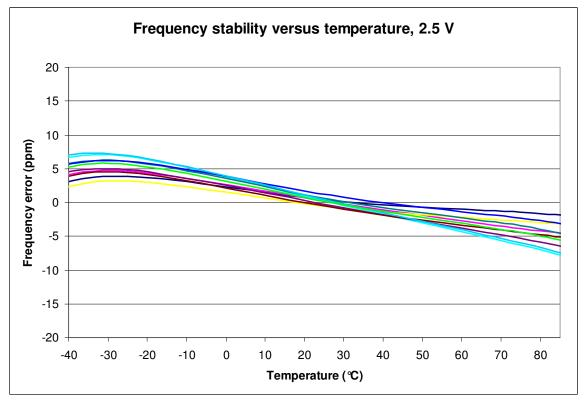


Figure 7. Frequency stability versus temperature, 2.5 V



Title:	Performance Report SiT2001B, 31.25MHz			
Type:	Performance report	Rev:	1.0	
Orig:		Date:	Mar 31, 2014	

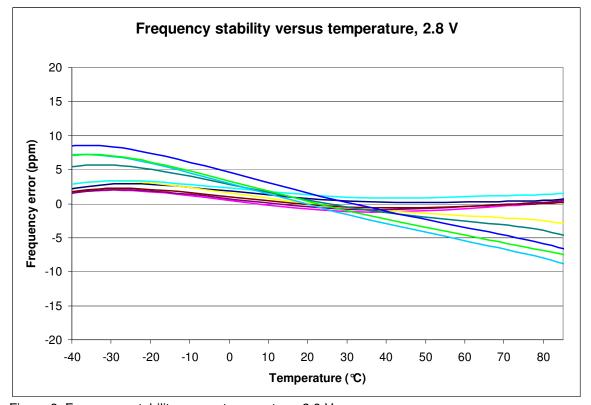


Figure 8. Frequency stability versus temperature, 2.8 V



Title:	Performance Report SiT2001B, 31.25MHz			
Type:	Performance report	Rev:	1.0	
Orig:		Date:	Mar 31, 2014	

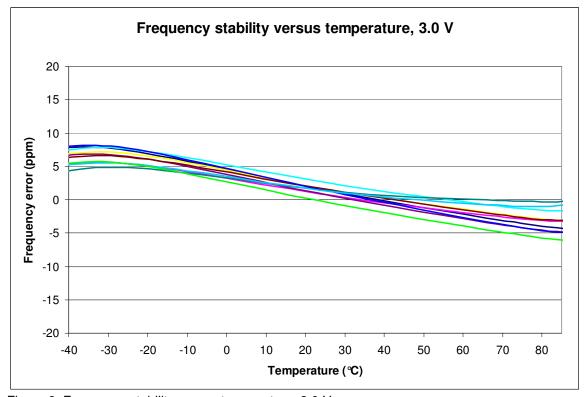


Figure 9. Frequency stability versus temperature, 3.0 V



Title:	Performance Report SiT2001B, 31.25MHz			
Type:	Performance report	Rev:	1.0	
Orig:		Date:	Mar 31, 2014	

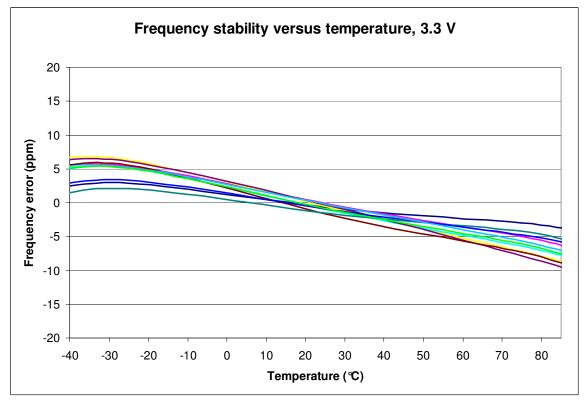


Figure 10. Frequency stability versus temperature, 3.3 V