<b>Si</b> Time <sup>**</sup>	Title:	Performance Report SiT2018B, 100MHz		
	Туре:	Performance report	Rev:	1.0
	Orig:		Date:	Nov 24, 2014

# This report contains sample performance data for SiT2018B-100MHz.

## Conditions:

- Frequency 100 MHz
- Vdd 1.8V, 2.5V, 2.8V, 3.0V, 3.3V
- Temperature 25℃
- Termination:
  - No load for IDD
  - $\circ~~50\Omega$  to GND for phase noise
  - $\circ \quad 15 pF \text{ for other tests} \quad$

# Equipment:

- Agilent DSA90604 oscilloscope (6GHz, 20Gsps)
  - o Period jitter, waveform, rise/fall time, duty cycle, amplitude
- Agilent E5052B Signal Source Analyzer
  - Phase noise, integrated phase jitter
- Power supply current
  - Agilent 34401A DMM

## Data:

- Random Phase jitter, Period Jitter, Duty cycle, Rise/Fall time, Amplitude, Idd
- Output waveforms
- Frequency stability versus temperature

Parameter	Units	Voltage				
	Units	1.8 V	2.5 V	2.8 V	3.0 V	3.3 V
Random Phase jitter (900kHz - 20MHz)	ps, rms	0.62	0.73	0.75	0.75	0.75
Random Phase jitter (12kHz - 20MHz)	ps, rms	1.49	1.62	1.65	1.65	1.62
Period jitter	ps, rms	2.40	1.81	1.69	1.72	1.68
Period jitter (10,000 cycles)	ps, pk-pk	15.8	12.6	12.3	11.8	11.6
Duty cycle	%	49.6	49.7	50.4	51.1	51.7
Rise time (20% - 80%)	ns	1.22	1.01	0.92	0.98	0.91
Fall time (80% - 20%)	ns	1.24	0.98	0.90	0.97	0.92
Amplitude	V	1.79	2.50	2.81	3.04	3.32
Current consumption (no load, output enabled)	mA	4.59	4.99	5.19	5.26	5.48
Current consumption (no load, output disabled)	mA	3.53	3.60	3.65	3.69	3.76

#### Table 1. Performance data

<b>Si</b> Time <sup>®</sup>	Title:	Performance Report SiT2018B, 100MHz		
	Туре:	Performance report Rev: 1.0		1.0
	Orig:		Date:	Nov 24, 2014

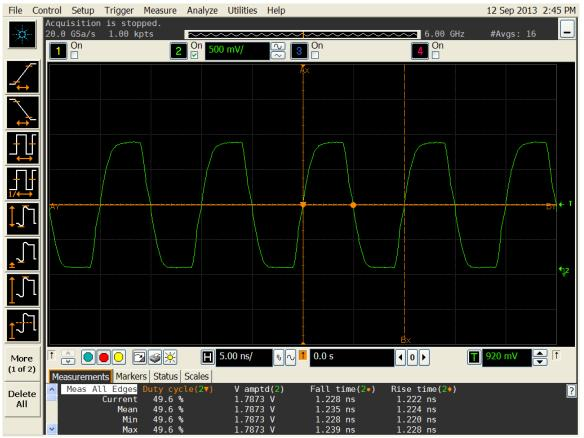


Figure 1. Duty cycle, Rise/Fall time and Amplitude 1.8V

The information contained in this document is confidential and proprietary to SiTime Corporation. Unauthorized reproduction or distribution is prohibited.

Page 2 of 7

<b>Si</b> Time <sup>®</sup>	Title:	Performance Report SiT2018B, 100MHz		
	Туре:	Performance report	Rev:	1.0
	Orig:		Date:	Nov 24, 2014

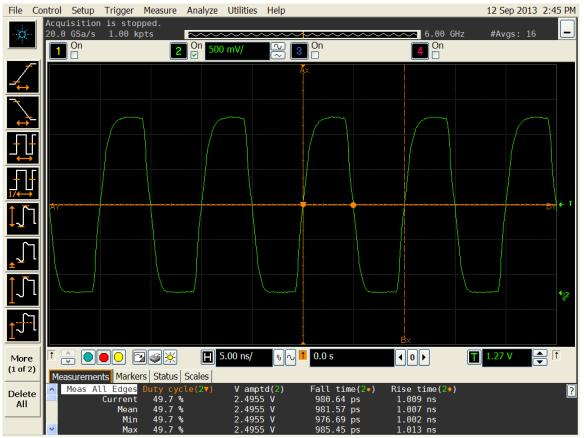


Figure 2. Duty cycle, Rise/Fall time and Amplitude 2.5V

The information contained in this document is confidential and proprietary to SiTime Corporation. Unauthorized reproduction or distribution is prohibited.

Page 3 of 7

<b>Si</b> Time <sup>®</sup>	Title:	Performance Report SiT2018B, 100MHz		
	Туре:	Performance report	Rev:	1.0
	Orig:		Date:	Nov 24, 2014



Figure 3. Duty cycle, Rise/Fall time and Amplitude 2.8V

<b>Si</b> Time <sup>®</sup>	Title:	Performance Report SiT2018B, 100MHz		
	Туре:	Performance report	Rev:	1.0
	Orig:		Date:	Nov 24, 2014



Figure 4. Duty cycle, Rise/Fall time and Amplitude 3.0V

<b>Si</b> Time <sup>®</sup>	Title:	Performance Report SiT2018B, 100MHz		
	Туре:	Performance report	Rev:	1.0
	Orig:		Date:	Nov 24, 2014



Figure 5. Duty cycle, Rise/Fall time and Amplitude 3.3V

The information contained in this document is confidential and proprietary to SiTime Corporation. Unauthorized reproduction or distribution is prohibited.

<b>Si</b> Time <sup>™</sup>	Title:	Performance Report SiT2018B, 100MHz		
	Type:	Performance report	Rev:	1.0
	Orig:		Date:	Nov 24, 2014

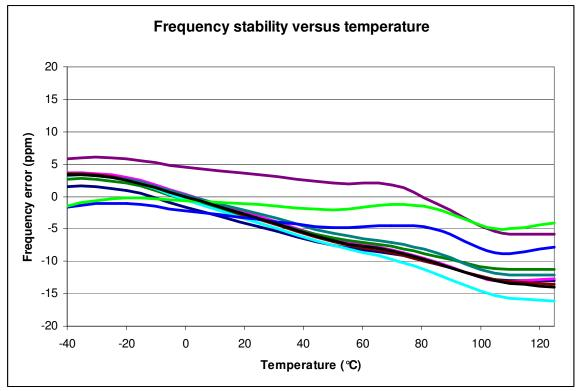


Figure 6. Frequency stability\* versus temperature

\*Please note that frequency stability in SiTime devices is not depended on output frequency.