<b>Si</b> Time <sup>™</sup>	Title:	Performance Report SiT2020B, 32MHz		
	Туре:	Performance report	Rev:	1.0
	Orig:		Date:	Nov 24, 2014

# This report contains sample performance data for SiT2020B-32MHz.

### Conditions:

- Frequency 32 MHz
- Vdd 1.8V, 2.5V, 2.8V, 3.0V, 3.3V
- Temperature 25℃
- Termination:
  - No load for IDD
  - $\circ~~50\Omega$  to GND for phase noise
  - $\circ \quad 15 pF \text{ for other tests} \quad$

### **Equipment:**

- Agilent DSA90604 oscilloscope (6GHz, 20Gsps)
  - o Period jitter, waveform, rise/fall time, duty cycle, amplitude
- Agilent E5052B Signal Source Analyzer
  - Phase noise, integrated phase jitter
- Power supply current
  - Agilent 34401A DMM

### Data:

- Random Phase jitter, Period Jitter, Duty cycle, Rise/Fall time, Amplitude, Idd
- Output waveforms
- Frequency stability versus temperature

Parameter	Units	Voltage				
	Units	1.8 V	2.5 V	2.8 V	3.0 V	3.3 V
Random Phase jitter (900kHz - 5MHz)	ps, rms	0.52	0.53	0.54	0.53	0.54
Random Phase jitter (12kHz - 5MHz)	ps, rms	1.40	1.37	1.36	1.35	1.35
Random Phase jitter (900kHz – 20MHz)*	ps, rms	0.78	0.82	0.83	0.81	0.84
Random Phase jitter (12kHz – 20MHz)*	ps, rms	1.52	1.50	1.50	1.49	1.50
Period jitter	ps, rms	2.73	2.07	1.91	1.86	1.75
Period jitter (10,000 cycles)	ps, pk-pk	18.4	14.4	13.5	13.2	12.8
Duty cycle	%	49.9	49.9	50.1	50.4	50.5
Rise time (20% - 80%)	ns	1.23	1.00	0.91	0.96	0.91
Fall time (80% - 20%)	ns	1.25	0.98	0.89	0.96	0.91
Amplitude	V	1.77	2.48	2.76	2.98	3.29
Current consumption (no load, output enabled)	mA	3.77	3.94	4.01	4.04	4.13
Current consumption (no load, output disabled)	mA	3.48	3.55	3.60	3.65	3.72

## Table 1. Performance data

\*Calculated by extending the noise floor of the phase noise from 5 MHz to 20 MHz

	3
The information contained in this document is confidential and proprie	tary to SiTime
Corporation. Unauthorized reproduction or distribution is proh	bited.

Page 1 of 7

<b>Si</b> Time <sup>®</sup>	Title:	Performance Report SiT2020B, 32MHz		
	Туре:	Performance report	Rev:	1.0
	Orig:		Date:	Nov 24, 2014

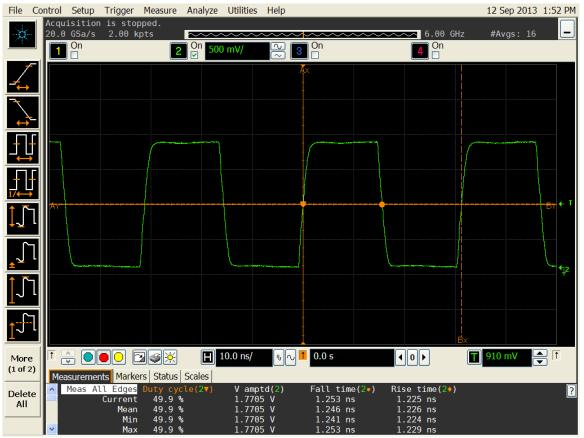


Figure 1. Duty cycle, Rise/Fall time and Amplitude 1.8V

The information contained in this document is confidential and proprietary to SiTime Corporation. Unauthorized reproduction or distribution is prohibited.

<b>Si</b> Time <sup>®</sup>	Title:	Performance Report SiT2020B, 32MHz		
	Туре:	Performance report	Rev:	1.0
	Orig:		Date:	Nov 24, 2014

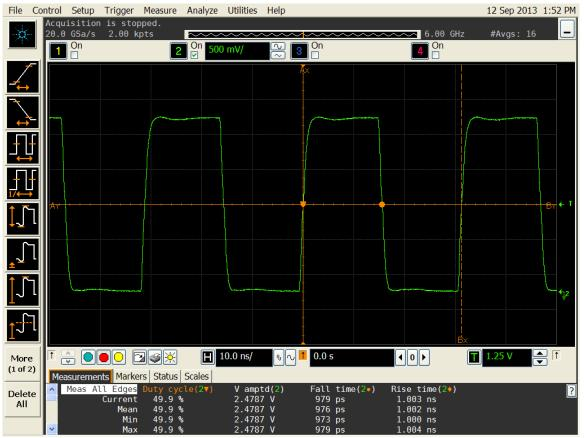


Figure 2. Duty cycle, Rise/Fall time and Amplitude 2.5V

Page 3 of 7

Corporation. Unauthorized reproduction or distribution is prohibited.

<b>Si</b> Time <sup>®</sup>	Title:	Performance Report SiT2020B, 32MHz		
	Туре:	Performance report	Rev:	1.0
	Orig:		Date:	Nov 24, 2014

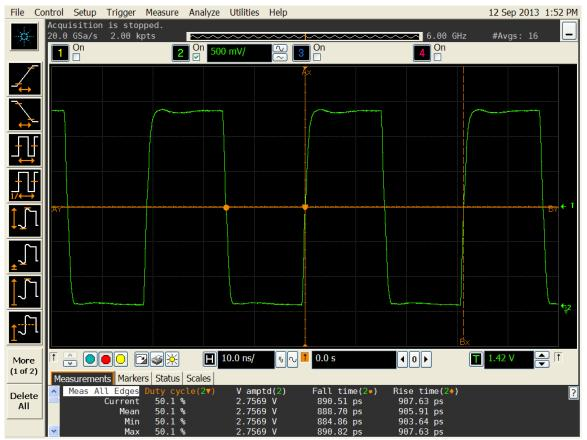


Figure 3. Duty cycle, Rise/Fall time and Amplitude 2.8V

<b>Si</b> Time <sup>®</sup>	Title:	Performance Report SiT2020B, 32MHz		
	Туре:	Performance report	Rev:	1.0
	Orig:		Date:	Nov 24, 2014



Figure 4. Duty cycle, Rise/Fall time and Amplitude 3.0V

<b>Si</b> Time <sup>®</sup>	Title:	Performance Report SiT2020B, 32MHz		
	Туре:	Performance report	Rev:	1.0
	Orig:		Date:	Nov 24, 2014

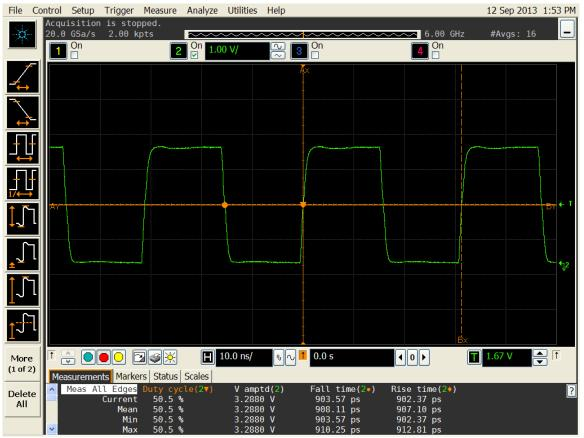


Figure 5. Duty cycle, Rise/Fall time and Amplitude 3.3V

	Title:	Performance Report SiT2020B, 32MHz		
<b>Si</b> Time <sup>®</sup>	Type:	Performance report	Rev:	1.0
	Orig:		Date:	Nov 24, 2014

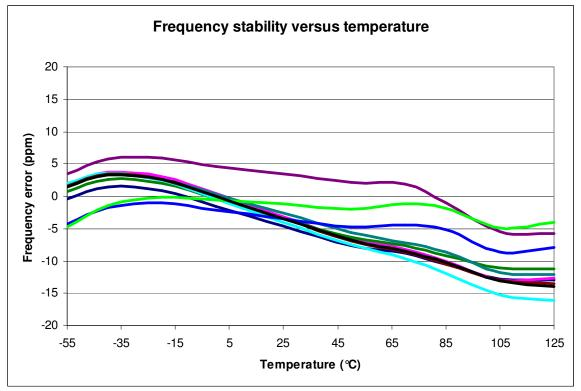


Figure 6. Frequency stability\* versus temperature

\*Please note that frequency stability in SiTime devices is not depended on output frequency.