

Title:	Performance Report SiT8920B, 16MHz		
Type:	Performance report	Rev:	1.0
Orig:		Date:	Nov 24, 2014

## This report contains sample performance data for SiT8920B-16MHz.

## **Conditions:**

- Frequency 16 MHz
- Vdd 1.8V, 2.5V, 2.8V, 3.0V, 3.3V
- Temperature 25 °C
- Termination:
  - No load for IDD
  - $\circ$  50 $\Omega$  to GND for phase noise
  - o 15pF for other tests

## **Equipment:**

- Agilent DSA90604 oscilloscope (6GHz, 20Gsps)
  - o Period jitter, waveform, rise/fall time, duty cycle, amplitude
- Agilent E5052B Signal Source Analyzer
  - o Phase noise, integrated phase jitter
- Power supply current
  - o Agilent 34401A DMM

## Data:

- Random Phase jitter, Period Jitter, Duty cycle, Rise/Fall time, Amplitude, Idd
- Output waveforms
- Frequency stability versus temperature

Table 1. Performance data

Parameter	Units	Voltage			_	
raidilletei	Ullits	1.8 V	2.5 V	2.8 V	3.0 V	3.3 V
Random Phase jitter (900kHz - 5MHz)	ps, rms	0.56	0.59	0.58	0.59	0.58
Random Phase jitter (12kHz - 5MHz)	ps, rms	1.42	1.41	1.39	1.39	1.37
Random Phase jitter (900kHz - 16MHz)*	ps, rms	0.84	0.88	0.87	0.88	0.88
Random Phase jitter (12kHz – 16MHz)*	ps, rms	1.55	1.56	1.53	1.53	1.52
Period jitter	ps, rms	2.17	1.63	1.57	1.56	1.48
Period jitter (10,000 cycles)	ps, pk-pk	14.7	12.5	11.9	12.1	11.8
Duty cycle	%	50.0	49.9	50.1	50.2	50.3
Rise time (20% - 80%)	ns	1.24	1.00	0.91	0.97	0.91
Fall time (80% - 20%)	ns	1.26	0.98	0.90	0.97	0.92
Amplitude	V	1.79	2.48	2.78	3.02	3.30
Current consumption (no load, output enabled)	mA	3.51	3.61	3.66	3.68	3.74
Current consumption (no load, output disabled)	mA	3.39	3.46	3.52	3.56	3.64

<sup>\*</sup>Calculated by extending the noise floor of the phase noise from 5 MHz to 16 MHz

Page 1 of 7



Title:	Performance Report SiT8920B, 16MHz		
Type:	Performance report	Rev:	1.0
Orig:		Date:	Nov 24, 2014

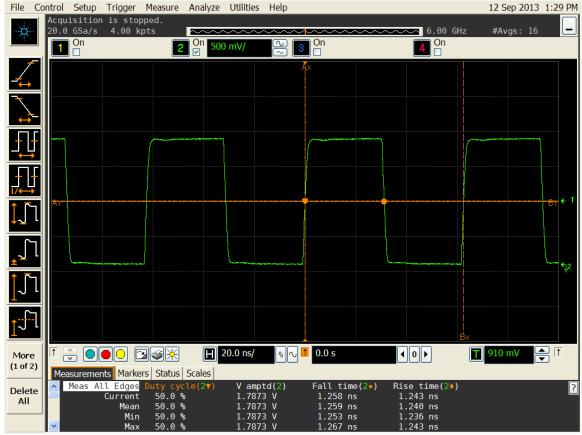


Figure 1. Duty cycle, Rise/Fall time and Amplitude 1.8V



Title:	Performance Report SiT8920B, 16MHz		
Type:	Performance report	Rev:	1.0
Orig:		Date:	Nov 24, 2014

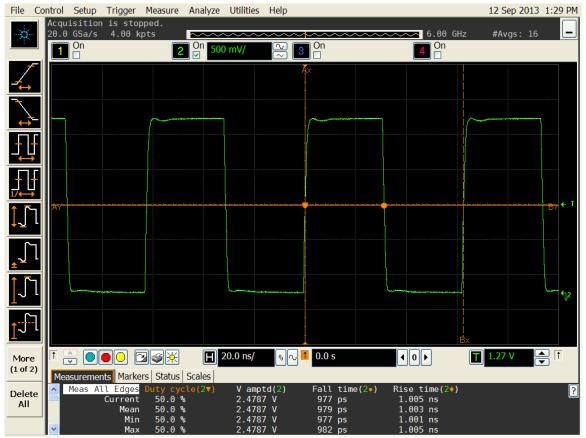


Figure 2. Duty cycle, Rise/Fall time and Amplitude 2.5V



Title:	Performance Report SiT8920B, 16MHz		
Type:	Performance report	Rev:	1.0
Orig:		Date:	Nov 24, 2014

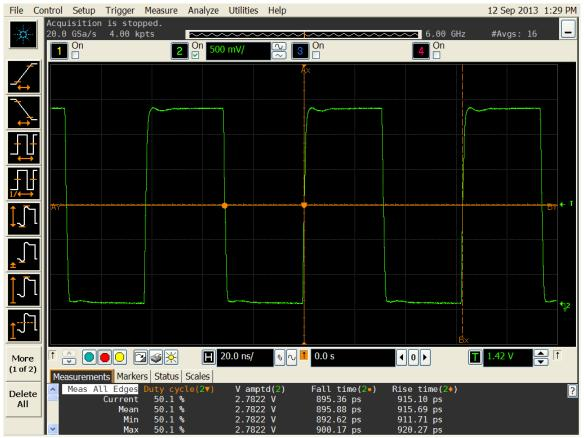


Figure 3. Duty cycle, Rise/Fall time and Amplitude 2.8V



Title:	Performance Report SiT8920B, 16MHz		
Type:	Performance report	Rev:	1.0
Orig:		Date:	Nov 24, 2014



Figure 4. Duty cycle, Rise/Fall time and Amplitude 3.0V



Title:	Performance Report SiT8920B, 16MHz		
Type:	Performance report	Rev:	1.0
Orig:		Date:	Nov 24, 2014

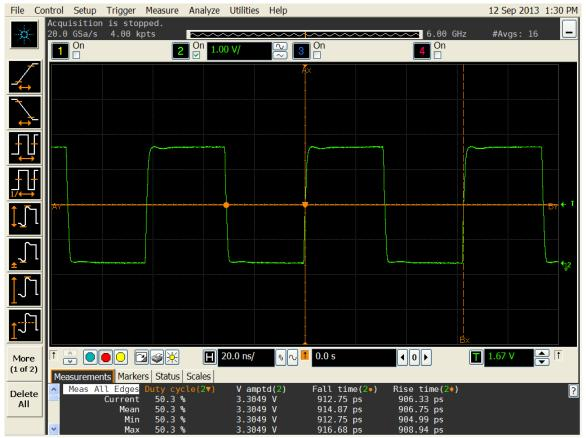


Figure 5. Duty cycle, Rise/Fall time and Amplitude 3.3V



Title:	Performance Report SiT8920B, 16MHz		
Type:	Performance report	Rev:	1.0
Orig:		Date:	Nov 24, 2014

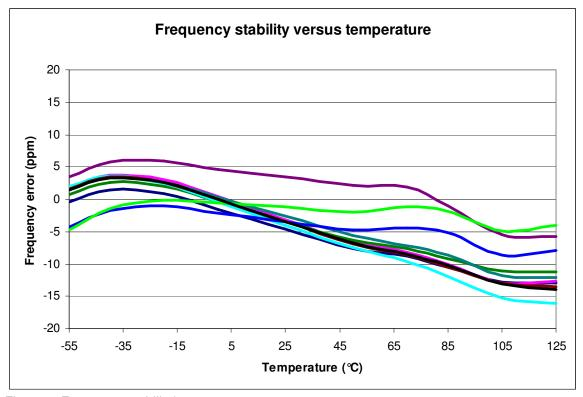


Figure 6. Frequency stability\* versus temperature

\*Please note that frequency stability in SiTime devices is not depended on output frequency.