

Title:	Performance Report SiT8920B, 66MHz		
Type:	Performance report	Rev:	1.0
Orig:		Date:	Nov 24, 2014

This report contains sample performance data for SiT8920B-66MHz.

Conditions:

- Frequency 66 MHz
- Vdd 1.8V, 2.5V, 2.8V, 3.0V, 3.3V
- Temperature 25°C
- Termination:
 - No load for IDD
 - \circ 50 Ω to GND for phase noise
 - o 15pF for other tests

Equipment:

- Agilent DSA90604 oscilloscope (6GHz, 20Gsps)
 - o Period jitter, waveform, rise/fall time, duty cycle, amplitude
- Agilent E5052B Signal Source Analyzer
 - o Phase noise, integrated phase jitter
- Power supply current
 - o Agilent 34401A DMM

Data:

- Random Phase jitter, Period Jitter, Duty cycle, Rise/Fall time, Amplitude, Idd
- Output waveforms
- Frequency stability versus temperature

Table 1. Performance data

Parameter	Units	Voltage			Voltage	
i didilietei	Offics	1.8 V	2.5 V	2.8 V	3.0 V	3.3 V
Random Phase jitter (900kHz - 20MHz)	ps, rms	0.57	0.62	0.63	0.63	0.64
Random Phase jitter (12kHz - 20MHz)	ps, rms	1.35	1.40	1.39	1.39	1.41
Period jitter	ps, rms	2.33	1.78	1.63	1.62	1.61
Period jitter (10,000 cycles)	ps, pk-pk	16.0	12.6	12.2	11.9	11.7
Duty cycle	%	49.9	49.8	50.3	50.8	51.2
Rise time (20% - 80%)	ns	1.22	0.98	0.89	0.95	0.89
Fall time (80% - 20%)	ns	1.25	0.96	0.89	0.95	0.91
Amplitude	V	1.76	2.44	2.72	2.97	3.25
Current consumption (no load, output enabled)	mA	4.18	4.46	4.60	4.66	4.81
Current consumption (no load, output disabled)	mA	3.51	3.58	3.63	3.67	3.74



Title:	Performance Report SiT8920B, 66MHz		
Type:	Performance report	Rev:	1.0
Orig:		Date:	Nov 24, 2014

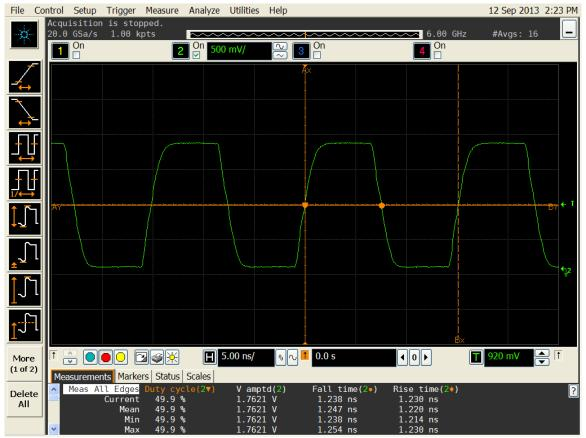


Figure 1. Duty cycle, Rise/Fall time and Amplitude 1.8V



Title:	Performance Report SiT8920B, 66MHz		
Type:	Performance report	Rev:	1.0
Orig:		Date:	Nov 24, 2014



Figure 2. Duty cycle, Rise/Fall time and Amplitude 2.5V



Title:	Performance Report SiT8920B, 66MHz			
Type:	Performance report	Rev:	1.0	
Orig:		Date:	Nov 24, 2014	

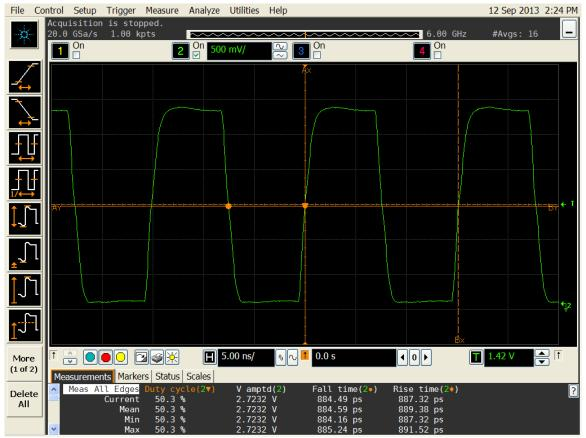


Figure 3. Duty cycle, Rise/Fall time and Amplitude 2.8V



Title:	Performance Report SiT8920B, 66MHz		
Type:	Performance report	Rev:	1.0
Orig:		Date:	Nov 24, 2014



Figure 4. Duty cycle, Rise/Fall time and Amplitude 3.0V



Title:	Performance Report SiT8920B, 66MHz			
Type:	Performance report	Rev:	1.0	
Orig:		Date:	Nov 24, 2014	



Figure 5. Duty cycle, Rise/Fall time and Amplitude 3.3V



Title:	Performance Report SiT8920B, 66MHz			
Type:	Performance report	Rev:	1.0	
Orig:		Date:	Nov 24, 2014	

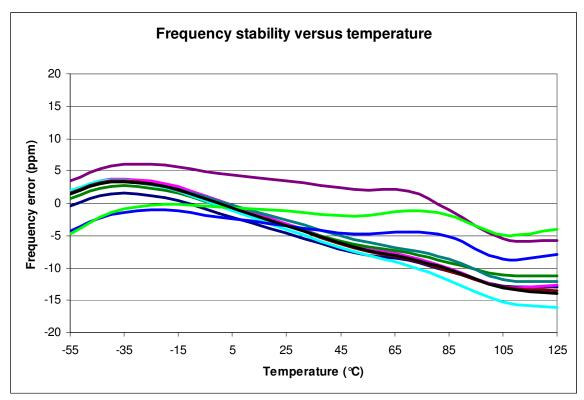


Figure 6. Frequency stability* versus temperature

*Please note that frequency stability in SiTime devices is not depended on output frequency.